

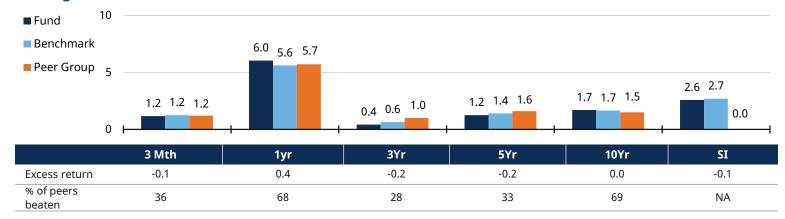
# **Mackenzie Canadian Short Term Income Fund**

Fund snapshot	
Inception date	11/24/2006
AUM (millions in CAD)	258.9
Management fee	0.40%
MER	0.61%
Benchmark	FTSE Canada Short Term Bond
CIFSC category	Canadian Short Term Fixed Income
Risk rating	Low
Lead portfolio manager	Konstantin Boehmer
Investment exp. since	2003
Investment exp. since	2003

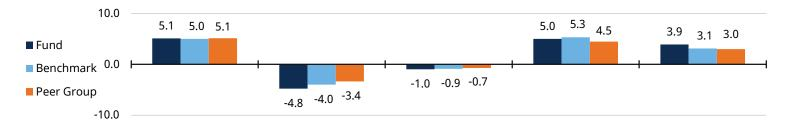
### Strategy overview

- An actively managed, flexible short duration fixed income strategy.
- The objective is to generate income consistent with a short duration mandate by utilizing an expanded universe of high-quality, shorter-term securities including investment grade Canadian and foreign government and corporate bonds, residential first mortgages, and non-investment grade securities.
- The Fund maintains an overall credit rating of BBB or higher. This Fund can invest up to 30% in foreign securities and foreign currencies can be hedged back into Canadian dollars

### **Trailing returns %**



#### **Calendar returns %**



	2023	2022	2021	2020	2019
Excess return	0.1	-0.8	-0.1	-0.3	0.8
% of peers beaten	50	18	52	52	73



## **Portfolio characteristics**

Ratios & metrics	Portfolio	Benchmark
Fund Avg Yield	4.6	4.2
Fund Mod. Dur	2.9	2.7
Fund Rating	Α	AA
Average Price	98.5	98.2
Average Coupon	3.8	3.3
Average Term	3.1	-

## **Asset allocation**

Asset	Portfolio	Benchmark
Corporate	70.3	36.3
Provincial + Municipal	15.4	17.6
Federal	13.9	46.1
Cash & Equival. + WC	0.4	-

# Performance metrics (3 year trailing)

Metrics	Portfolio	Benchmark
Standard Dev.	2.9	2.9
Sharpe Ratio	-0.9	-0.8
Tracking Error	0.7	-
Information Ratio	-0.3	-
Alpha	-0.4	-
Beta	1.0	-
Upside Capture (%)	91.0	-
Downside Capture (%)	95.6	-

# **Geographic allocation**

Region	Weight
North America	98.1
Europe	0.6
LATAM & Caribbean	0.0
Other	1.3

# **Maturity breakdown**

Bucket	Portfolio	Benchmark
0 to 3	46.0	57.4
3 to 7	53.5	42.6
7 to 12	0.2	-
12+	0.3	-

# **Credit breakdown**

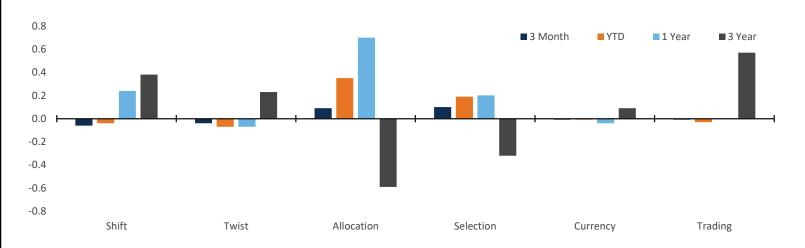
Rating	Portfolio	Benchmark
AAA	14.3	50.7
AA	20.8	18.4
A	35.2	18.0
BBB	27.8	12.9
ВВ	1.3	-
В	0.2	-
CCC & Below	0.1	-
NR	0.4	-

# **Currency exposure**

Currency	Gross	Net
CAD	96.4	100.0
USD	3.6	-
Other	-	-



#### **Attribution**



#### **Market Overview**





### **Commentary**

Markets generally focus on the fundamental outlook, with technicals, flows, positioning, and momentum occasionally taking the lead. However, geopolitics can sometimes spike cross-asset volatility, as seen in 2024, "The Year of the Election." In the second quarter, three electoral surprises in South Africa, India, and Mexico negatively impacted markets, especially emerging markets (EM). Mexico's Morena party's Congressional majority affected Mexican and EM assets. Coupled with the other electoral surprises, this caused increased volatility in EM markets, and while EM volatility has decreased, the risks of higher volatility remain with global VaR models likely having been tweaked.

In France, a snap election followed the EU elections where center and far-right parties performed strongly. French President Macron lost Lower House seats, causing French bonds to widen against German benchmarks from around 45-50bp to over 80bp before retreating into the 60s. The ECB's concern over French fiscal stability highlights significant market recalibration. Despite minor ECB comments, the main policy focus remains on semi-frothy real-time inflation, sticky elevated wages, and the central bank's ability to ease into high inflation rates. We expect the ECB to ease rates in September but doubt a significant easing cycle beyond 50bp, making us cautious on European duration compared to North America.

The Trump-Biden debate at the end of the quarter raised concerns about Republican fiscal policies. Biden's perceived underperformance led to fears of unchecked fiscal spending, debt issuance, and curve steepening, though market reaction was muted. Internal Democratic Party polling showed Trump potentially winning 350 electoral college seats, increasing calls for Biden to step aside. Former House Speaker Pelosi's refusal to endorse Biden added to the speculation. This debate's aftermath saw a concern over a Republican Party "down the ticket" outcome, which could lead to significant fiscal spending and higher yields.

With the upcoming US election, we are aware of risks in sovereign fixed income, especially in the long end of the US curve if fiscal concerns grow. US inflation is slowing, but core PCE needs to drop below 20 basis points (bp) per month for a significant decrease. The April and May data suggest US inflation is back on a slowing track. The Fed requires at least three months of favorable inflation data before considering rate cuts, possibly by the September meeting if the labor market continues to weaken. Indicators like slowing temporary employment, a lower hiring rate, and a lower quits rate suggest the labor market is coming "better into balance."

The Bank of Canada (BoC) has already begun easing, cutting rates by 25bp in June. We expect further cuts in July or September, with the BoC possibly cutting three times before the Fed starts. The BoC is cautious about easing too much to avoid Canadian dollar depreciation and imported inflation. As a small, open market economy, the BoC must manage these risks carefully. We prefer long North American duration positions but favor short-duration positions in Japan. The Bank of Japan (BoJ) may continue its hiking cycle, possibly surprising markets with a 10bp hike in July, justified by domestic data and wage growth. Another federal election in Japan could overlap with BoJ meetings, pushing the BoJ to act sooner.

Overall, elections have significant market consequences, and we remain vigilant about the macro risks and opportunities in the current economic and political landscape. With the US election approaching, fiscal and electoral risks, combined with slowing economic fundamentals, particularly in the US and Canada, create a complex environment for investors. We continue to monitor these developments closely to navigate the evolving landscape effectively.

The big story in North American rate markets during the second quarter of 2024 was the Bank of Canada cutting the overnight interest rate by 25bps at the beginning of June. 2-year yields had been largely unchanged for the first two months of the quarter but ended up trading in a 50bp range and closer to the lows at 3.99% a drop of 18.5bps on the quarter. 5y, 10y and 30y yields were largely unchanged on the quarter, implying a steeper curve as expected during a central bank cutting cycle. Despite this the Canadian yield curve remained historically inverted with 2s30s at -60bps. The cut from the Bank was largely expected with weak economic data and several consecutive months of lower-than-expected inflation readings.

The US shows continued economic strength and persistent inflation, delaying expected rate cuts by the Federal Reserve. While Canadian 2-year yields fell, US 2-year yields rose by 13bps, widening the spread to 76bps from 44bps. US yields rose 15-20bps across the curve, pushing the CAD-US yield spread to recent highs.

We prefer to be invested in high-grade (low-beta) Corporate Bonds at the short end of the curve (2-5y but especially 2-3y). We prefer the Canadian curve over the US curve in this sector. With the rate cut cycle having now begun and looking like it will continue in some form, there is the potential for significant price appreciation of these securities. We remain negative on the long end of the Canadian market with 30y Canadian bonds yield now yielding more than 100bps less than their US equivalents, making the US more attractive. We are cognizant that the upcoming US election and the uncertainties it might bring – from fiscal concerns to tariffs to the potential for a resurgence of inflation – can quickly alter base-case outlook.



### **Commentary**

#### Contributors:

- -Overweight IG Corporate Bond risk
- -Overweight HY Corporate bond risk

#### Detractors:

- -Overweight Canadian duration
- -Federal bond selection

Entering Q3, our duration strategy remains close to neutral. We maintain a positive duration outlook in North America, especially in Canada, where we expect the Bank of Canada to continue lowering its policy rate following the initial cut in June. Conversely, we hold a substantial underweight duration view in regions like Japan and the Eurozone. Our strategic position in long-dated TIPS persists, based on our forecast that US inflation, though possibly past its peak, will stay higher than historical averages for a prolonged period. This strategy underscores our confidence in TIPS' protective advantages in an ongoing inflationary setting. Moreover, we continue to favor long positions in emerging market local rates due to their appealing carry and the potential for lower rates in Latin America

We remain cautiously optimistic on credit but prefer low beta, high quality corporate bonds and are cognizant that the upcoming US election and the uncertainties it might bring – from fiscal concerns to tariffs to the potential for a resurgence of inflation – can quickly alter our base-case outlook.

As we navigate Q3 2024, we anticipate continued rate volatility and remain focused on opportunistic strategies. We will closely monitor global economic indicators and geopolitical developments to balance risk mitigation and seizing opportunities.



Commissions, trailing commissions, management fees, and expenses all may be associated with mutual fund investments. Please read the prospectus before investing. The indicated rates of return are the historical annual compounded total returns as of June 30, 2024 including changes in share value and reinvestment of all distributions and does not take into account sales, redemption, distribution, or optional charges or income taxes payable by any security holder that would have reduced returns. Mutual funds are not guaranteed, their values change frequently and past performance may not be repeated. Index performance does not include the impact of fees, commissions, and expenses that would be payable by investors in the investment products that seek to track an index.

This document may contain forward-looking information which reflect our or third party current expectations or forecasts of future events. Forward-looking information is inherently subject to, among other things, risks, uncertainties and assumptions that could cause actual results to differ materially from those expressed herein. These risks, uncertainties and assumptions include, without limitation, general economic, political and market factors, interest and foreign exchange rates, the volatility of equity and capital markets, business competition, technological change, changes in government regulations, changes in tax laws, unexpected judicial or regulatory proceedings and catastrophic events. Please consider these and other factors carefully and not place undue reliance on forward-looking information. The forward-looking information contained herein is current only as of June 30, 2024. There should be no expectation that such information will in all circumstances be updated, supplemented or revised whether as a result of new information, changing circumstances, future events or otherwise.

The content of this commentary (including facts, views, opinions, recommendations, descriptions of or references to, products or securities) is not to be used or construed as investment advice, as an offer to sell or the solicitation of an offer to buy, or an endorsement, recommendation or sponsorship of any entity or security cited. Although we endeavour to ensure its accuracy and completeness, we assume no responsibility for any reliance upon it.

Percentile rankings are from Morningstar Research Inc., an independent research firm, based on the Canada Fund Canadian Short Term Fixed Income category and reflect the performance of the for the 3-month, 1-, 3-, 5- and 10-year periods as of June 30, 2024. The percentile rankings compare how a fund has performed relative to other funds in a particular category and are subject to change monthly. The number of Canada Fund Canadian Short Term Fixed Income category funds for for each period are as follows: one year - 236; three years - 208; five years - 196; ten years - 137.

© 2024 Morningstar. All Rights Reserved. The information contained herein: (1) is proprietary to Morningstar and/or its content providers; (2) may not be copied or distributed; and (3) is not warranted to be accurate, complete or timely. Neither Morningstar nor its content providers are responsible for any damages or losses arising from any use of this information. Past performance is no quarantee of future results.

Morningstar data is shown as of the most recent reporting period by each fund family. Allocations may not equal 100% and will vary overtime. Assets contained within "Other" category are not classified by Morningstar. All information presented in this tool is for informational purposes only and is not intended to be investment advice. The information is not meant to be an offer to sell or a recommendation to buy any investment product. Unless otherwise noted, performance is shown before sales charge. For more fund information, click the POS Documents link.

All information is historical and not indicative of future results. Current performance may be lower or higher than the quoted past performance, which cannot guarantee results. Share price, principal value, and return will vary, and you may have a gain or a loss when you sell your shares. Performance assumes reinvestment of distributions and does not account for taxes. Performance may not reflect any expense limitation or subsidies currently in effect. Short-term trading fees may apply. To obtain the most recent month-end performance, visit Morningstar.com.

This material is for informational and educational purposes only. It is not a recommendation of any specific investment product, strategy, or decision, and is not intended to suggest taking or refraining from any course of action. It is not intended to address the needs, circumstances, and objectives of any specific investor. Mackenzie Investments, which earns fees when clients select its products and services, is not offering impartial advice in a fiduciary capacity in providing this sales and marketing material. This information is not meant as tax or legal advice. Investors should consult a professional advisor before making investment and financial decisions and for more information on tax rules and other laws, which are complex and subject to change.

© 2024 Mackenzie Investments. All rights reserved.